CEO Report

December 19, 2018



Sh

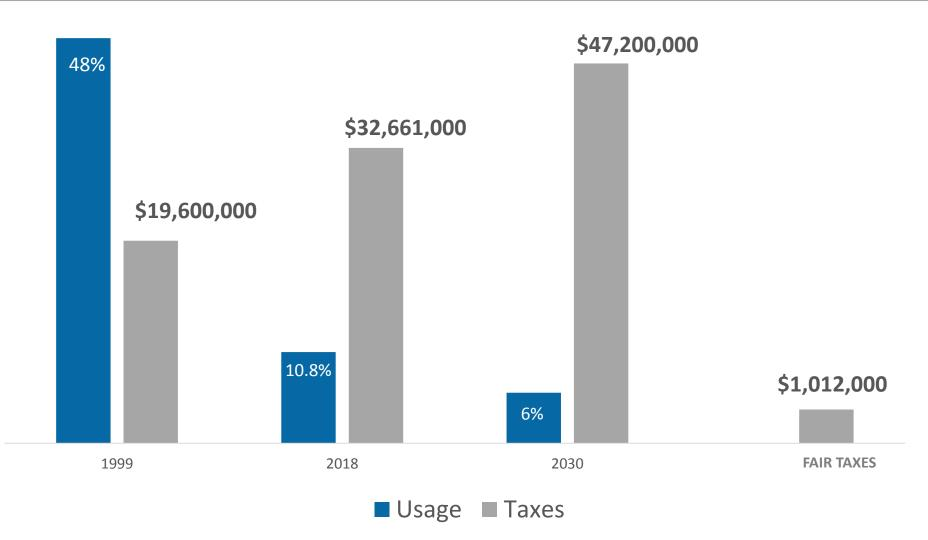
LIPA POWER PLANTS AMOMG HIGHEST TAXED PROPERTY IN AMERICA

Rank	2017 Taxes	Building Name	City, State	Year Built
1	\$82,093,239	Northport Power Station	Northport, NY	1967
2	\$75,568,292	General Motors Building	New York, NY	1968
3	\$66,504,858	Stuyvesant Town	New York, NY	1945
5	\$52,089,329	MetLife Building	New York, NY	1963
11	\$42,617,000	E.F. Barrett	Island Park, NY	1956
15	\$39,895,406	Empire State Building	New York, NY	1931
21	\$36,576,768	Exelon - Byron Nuclear Generating Station	Byron, IL	1985
22	\$35,642,819	Disneyland [®] Resort	Anaheim, CA	1955
27	\$32,661,000	Port Jefferson Power Plant	Port Jefferson, NY	1958
28	\$31,742,883	Sears/Willis Tower	Chicago, IL	1973
31	\$30,761,902	Mall Of America	Bloomington, MN	1990
44	\$23,000,000	Glenwood Landing Power Plant	Glenwood Landing, NY	1967
58	\$20,411,225	Borgata Hotel and Casino	Atlantic City, NJ	2003
68	\$19,230,044	The Waldorf Astoria	New York, NY	1930
76	\$17,912,974	Xcel Energy Monticello Nuclear Generating Plant	Monticello, MN	1971
94	\$16,365,273	Bellagio Hotel and Casino	Las Vegas, NV	1998

Source: CommericalCafe

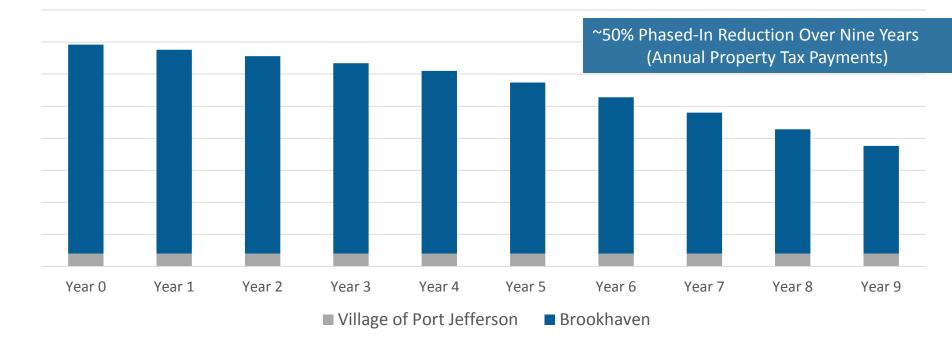


PORT JEFFERSON POWER PLANT USAGE IS DOWN, BUT TAXES ARE UP





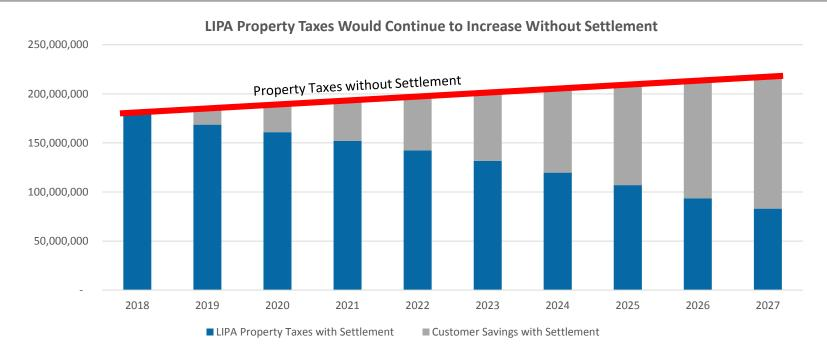
PORT JEFFERSON SETTLEMENT AGREEMENT



- LIPA Customers: 1.1 million
- LIPA Customers in Port Jefferson School District: 2,906
- LIPA will waive a \$225+ million tax refund
- 9-year phase-in with first year reduction of \$1 million



LIPA SEEKS SETTLEMENTS ON THREE OTHER POWER PLANTS



LIPA Property Taxes with Settlement: \$1,160,000,000

LIPA Property Taxes without Settlement: \$1,825,000,000

Total Tax Savings for all LIPA Customers: \$665,000,000

After nine-year settlements for all four legacy power plants



CEO Report – December 2018

PORT JEFFERSON SCHOOL TAXES ARE 36%BELOW AREA AVERAGE

